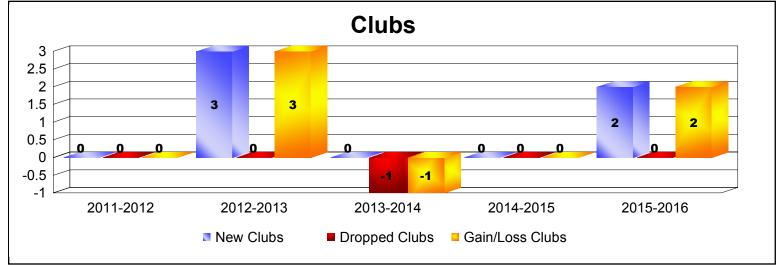
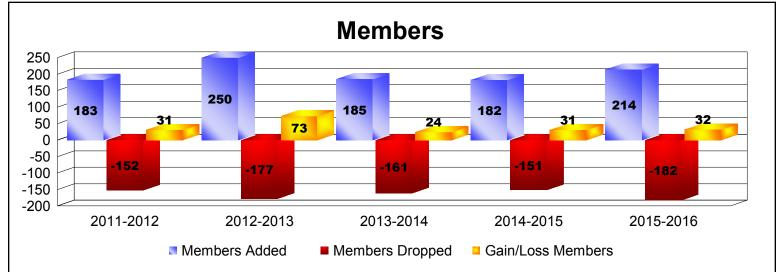
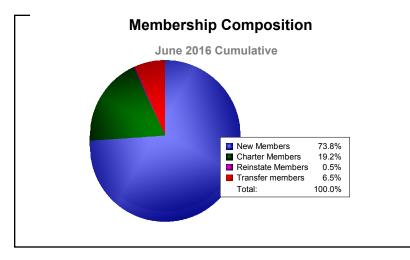
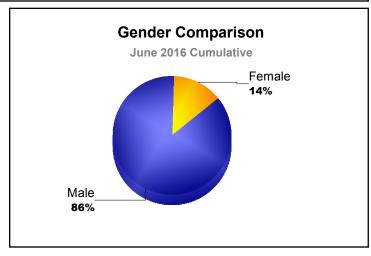
District 111BS As of June 2016 Cumulative

Year	New Clubs	Dropped Clubs	Gain/ Loss Clubs	New Members	Charter Members	Reinstate Members	Transfer Members	Total Member Added	Total Members Dropped	Gain/ Loss Members
2011-2012	0	0	0	159	0	6	18	183	-152	31
2012-2013	3	0	3	156	79	1	14	250	-177	73
2013-2014	0	-1	-1	170	0	2	13	185	-161	24
2014-2015	0	0	0	158	0	4	20	182	-151	31
2015-2016	2	0	2	158	41	1	14	214	-182	32
Average	1	0	1	160	24	3	16	203	-165	38









MBR0065 Page 1 of 1 9/15/2016 10:42:44AM